



DEFINE YOUR SPACE

When it comes to interior space and comfort, the New Cultus is head and shoulders above the rest. With ample room for legs and big ideas, you can stretch out and relax while driving to your destination.



A COMPLETE NEW LOOK

While the easy-to-read meters are sleek and stylish, there is much more to the New Cultus. The high seating position and expanded visibility increases the sense of freedom, while the interior design exudes superior comfort and space. The Aerodynamic exterior combined with the power of the K-Series engine makes driving through the city easy and extremely stylish.





High-legibility meters





Driving Amenities

READY FOR THE LONG ROAD

Infotainment System

8"MP5 touch screen

Behind the wheel or just going for the ride, with the New Cultus, know that you are in good hands. A combination of technology, design and safety features ensure that you are always in control.



K10B Eng The K10B L0-litre petrol engine offers dynamism in a lightweight design. Not only do you get to enjoy the quick, vigorous drive, the weight-reducing innovations to the



Auto Gear Shift (AGS) Auto Gear Shift - Convenience of an Auto Gear Shift - Convenience of an efficient and damined compatibility with.



Front airbags mitigate the impact to driver and front passenger in the event of a frontal collision.




High-rigidity, Low-weight Body Making effective use of high-tensile materials, Suzuki Total Effective Control Technology (TECT) realises a high-rigidity, low-weight body that improves collision cafety.





Anti-lock Brake System (ABS)

With ABS Without ABS





EXCITING ACCESSORIES

The New Cultus has great presence on the road. But you can enhance it further by adding some trendy accessories.





* Accessories are not included in standard variants.

EXPLORE YOUR WORLD

With luggage space that's larger than ever before, there is no need to worry about what to bring. New Cultus's low-to-ground tailgate opens wide, offering easy loading and unloading for everything you could possibly need. So head out with confidence, pride and power.



Accessories socket Shopping bag hook Front door pockets Glove box



Rear door pockets with bottle Front bottles holder Sun visor Driver's side Center bottle holder holder

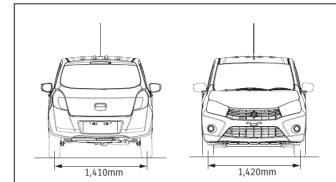


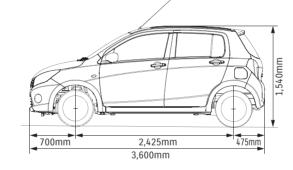


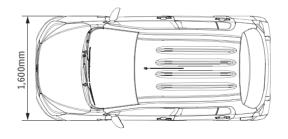
Major Specifications

Steering			RHD		
Number of doors			5-door		
Engine			Petrol		
			1.0L		
Drive system			2WD		
DIMENSIONS					
Overall length		mm	3,600		
Overall width		mm	1,600		
Overall height		mm	1,540		
Wheelbase		mm	2,425		
Tread	Front	mm	1,420		
	Rear	mm	1,410		
Minimum turning radius		m	4.7		
Minimum ground clearance		mm	145		
CAPACITIES					
Seating capacity		persons	5		
Fuel tank capacity		litres	35		
Luggage capacity	Rear seatback raised (VDA method)	litres	254		
ENGINE					
Туре			K10B		
Number of cylinders			3		
Number of valves			12		
Piston displacement		CM ³	998		
Bore x stroke		mm	73.0 x 79.5		
Compression ratio			10.0		
Maximum output		kW/rpm	50/6,000		
Maximum torque		N∙m/rpm	90/3,500		
Fuel distribution			Multipoint injection		
TRANSMISSION					
Туре			5MT / AGS		
Gear ratio	1st		3.545		
	2nd		1.904		
	3rd		1.280		
	4th		0.966		
	5th		0.783		
	Reverse		3.272		
Final gear ratio			4.294/4.470		
WEIGHTS			VXR VXL / AGS		
Curb weight		kg	785 795/805		
Gross weight		kg	1,260		

Dimensions







Major Equipment

Transmission
Grade
CHASSIS
Steering
Brakes

Suspension

Tyres and wheel

Spare tyre and KTERIOR

Front grille Outside door ha

SIBILITY

Headlamps Fog lamps Wipers Rear window de Out side mirror t

ERING AN

3-spoke uretha Power steering Tilt-adjustable s Tachometer Information dis into meter clust

Key off and hea Driver's seatbelt Door ajar warni Low fuel warnin

RIVING AMEN Electric windows

Central door loo

Remote-control Air conditioner Heater

Infotainment Sv

		5MT	5MT	AGS
		VXR	VXL	VXL
			r	-
	Rack & pinion	S	S	S
	Font Ventilated disc	S	S	S
	Rear Drum, leading & trailing	S	S	S
	Front MacPherson strut with coil spring	S	S	S
	Rear Torsion beam with coil spring	S	S	S
eels	165/65R14 + steel wheels with full wheel cap	S	-	-
	165/65R14 + alloy wheels	-	S	S
d wheel	165/65R14 + steel wheel	S	S	S
	Black with chrome accent	-	S	S
handles and Side Mirrors	Body coloured	-	S	S
			-	
		6	0	0
	Halogen multireflector	S	S	S
		-	S	S
	Front: 2-speed (low, high) + intermittent + washer	S	S	S
demister		S	S	S
or type	Manual knob	S	-	-
	Electrically adjustable	-	S	S
INSTRUMENT PANEL				
ane steering wheel		S	S	S
g		S	S	S
steering wheel		S	S	S
		S	S	S
isplay integrated	Fuel consumption indication	S	S	S
ister	Distance to empty indication	S	S	S
		S		S
	Digital clock	S	S	
ead lamp reminder			S	S
elt warning		S	S	S
ning light		S	S	S
ing	Lamp	S	S	S
ITTIES				
WS	Front	S	S	S
	Rear	S	S	S
ocking	Switch on driver's side	S	S	S
ol door locks		S	S	S
r	Manual	S	S	S
		S	S	S
System	Antenna	S	S	S
	Speaker	2	4	4
	Radio, Aux in and USB	S	S S	S
			S	S
	Bluetooth* audio	S		
	Bluetooth* call	S	S	S
	8" MP5 touch screen	S	S	S

Transmission			5MT	AGS
Grade			VXL	VXL
INTERIOR				
Interior trim and seat upholstery colour		S	S	S
Front door trim	Fabric	-	S	S
Cabin lights	Centre cabin light (3-position)	S	S	S
Sun visors	Driver's side	S	S	S
Assist grips	Passenger's side	S	S	S
	Rear x 2	-	S	S
Drink holder**	5	S	S	S
Side louver bezels and audio system garnish	Chromed	-	S	S
12V accessory socket	Centre lower box	-	S	S
SEATS				
Rear seats	60:40-split ratio	-	S	S
LUGGAGE AREA				
Rear luggage shelf		-	S	S
Luggage area hook	Shopping bag hook	S	S	S
SAFETY, SECURITY AND ENVIRONMENTAL CON	IPATIBILITY			
SRS front airbags	Driver's side	-	S	S
	Passenger's side	-	S	S
Seatbelts	2-point RR CTR seatbelts	S	S	S
Childproof rear door locks		S	S	S
ABS		-	S	S
High-mount stop lamp		S	S	S
Immobiliser		S	S	S
Safety concept body designed to		S	S	S
minimize injury to pedestrians		2	3	5
Steering Lock		S	S	S

S: Standard -: Available

* Bluetooth is a registered trademark of Bluetooth SIG, Inc.

Drink holder

**Floor console - Fr - 500 ml

**Floor console - Rr - 1L

**Rr. Door trim - LH & RH - 500 ml

PAK SUZUKI MOTOR CO. LTD. Reserves the right to change, without notice, prices, colours, materials, equipments, specification and models and also to discontinue models.

Please visit nearest Suzuki Authorised Dealership for colour and vehicle availability.